#### LED Flexible Strip 5050 Series LM5050-WN96-24V-12.5mm



#### **Product Feature**

◆96 leds per meter,5meters per roll, the theoretical power 23W/meter, Actual power: W/m ,light angle 120 degrees.25-28Im per led chip.Can be customized according to needed.

◆ Flexible, cuttable, back with 3M double-sided adhesive, can be installed in the concave convex surface, easy to install.

 Led strip supports external light regulator type: 0/1-10V PWM Dali Dimmable inductive switch controller.

◆ Cutting unit is 62.5mm, 6 led chips can be used as a unit, cutting does not affect other parts. Normal length is 5 meters, other lengths also acceptable.

• Low power consumption, low fever, no glare, impact resistance, energy saving and environmental conservation.

◆ LED can be customized to glue dust (IP65), (IP66), silicone casing plus glue waterproof (IP68);


◆ Life time: Mean time between failure(MTBF):50-100K hour

# CE RoHS FC

#### **Technical Parameters**

Mode	LED Q'ty/M	Color temperature		CRI(Ra)		Voltage	Electric	Power±10%(W/m)			Lm/m	FPC Width
				Min	Max	(V DC)	current (A/m)	Actual	Min	Max	± 10%	
LM5050- WN96-24V	96	White	6000-6500K	80+	90+	24			11.5	23		12.5mm
		Natural Wite	4000-4500K									
		Warm white	2200-3200K									
		Red	620-625nm									
		Blue	455-460nm									
		Green	520-525nm									
		Yellow	590-592nm									

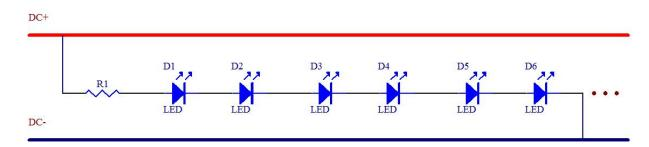
#### **Dimension(mm/inch)**



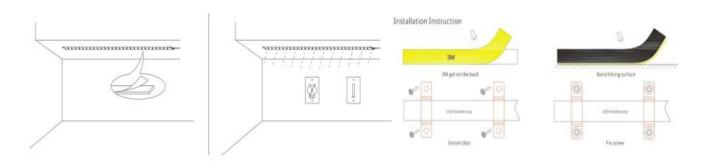
## **Product Electrical**



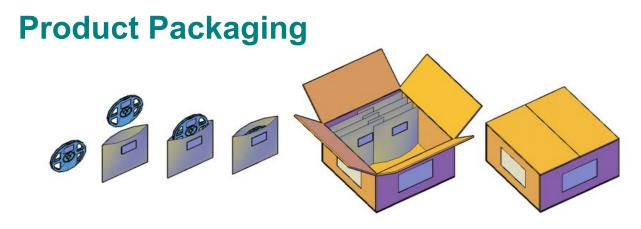
# **Linking Operation**



#### Installation



#### Email:info@leomay.com



## **Safety Information**

- The strip itself and all its components may not be mechanically stressed.

- Assembly must not damage or destroy conducting paths on the circuit board.
- Installation of LED ribbon (with power supplies) needs to be made with regard to all applicable electrical and safety standards. Only qualified personnel should be allowed to perform installations.
- Correct electrical polarity needs to be observed. Wrong polarity may destroy the strip.
- Parallel connection is highly recommended as safe electrical operation mode.
- Serial connection is not recommended. Unbalanced voltage drop can cause hazardous overload and damage the strip.
- Please ensure that the power supply is of adapters power to operate the total load.
- When mounting on metallic or otherwise conductive surfaces, there needs to be an electrical isolation points between strip and the mounting surface.
- Pay attention to standard ESD precautions when installing the strip.
- Damaged by corrosion will not be honored as a materials defect claim. It is the user's responsibility to provide suitable protection against corrosive agents such as moisture and condensation and other harmful elements.